

#### December 2022 | Legislative Council Staff

### **Corrections Populations Forecasts**

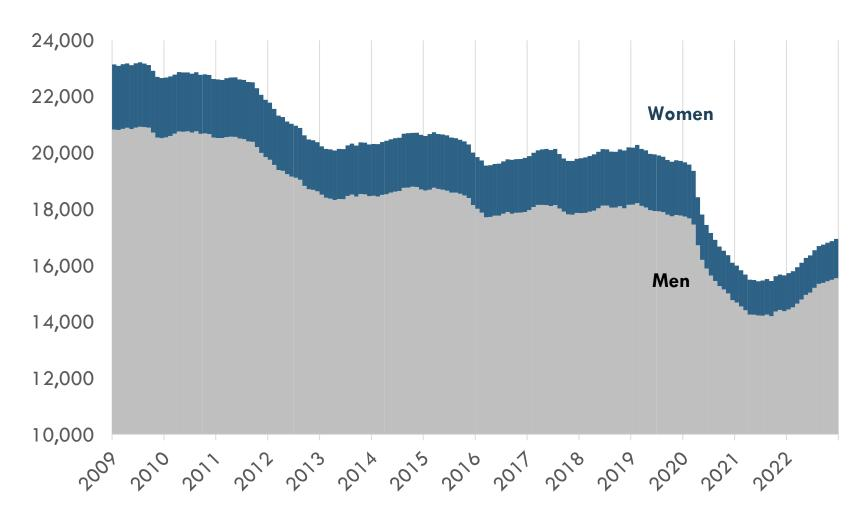
Presentation to the Joint Judiciary Committee

January 25, 2023

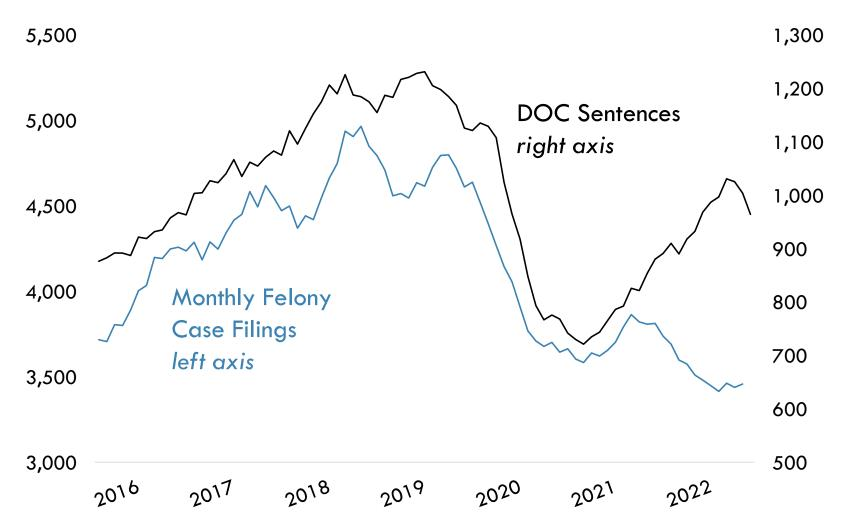
### **Adult Corrections Populations**



# The prison population increased by 6.0 percent in FY 2021-22, the largest percentage increase since FY 2005-06

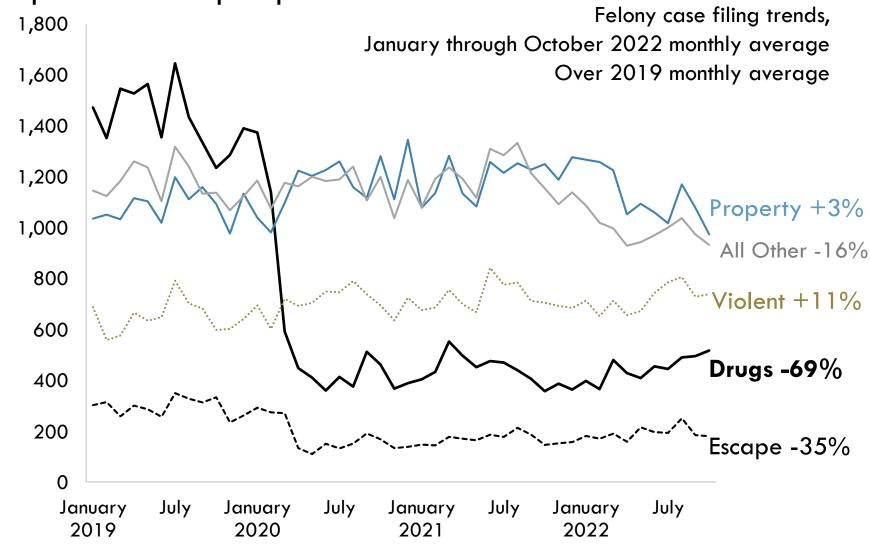


#### Shifting relationship between case filings and sentences

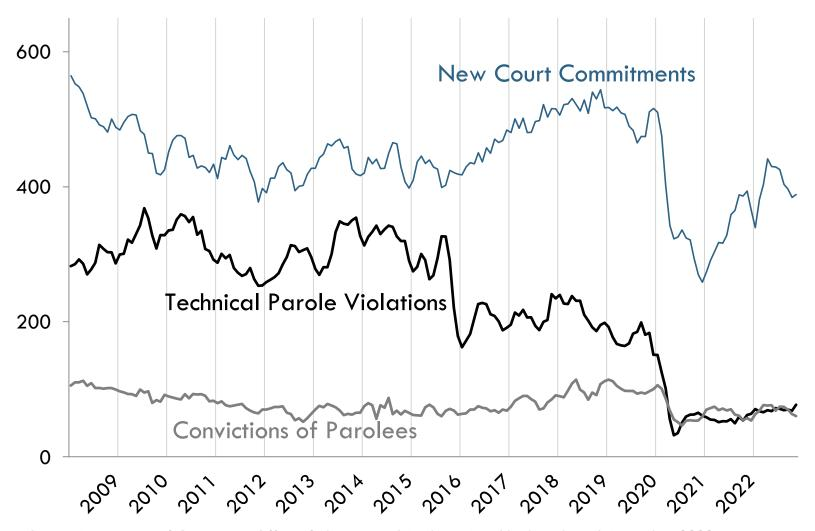


Source: Office of the State Court Administrator. Monthly data; both series shown as six-month moving averages through October 2022.

# State district court drug felony case filings are down 69 percent from pre-pandemic levels

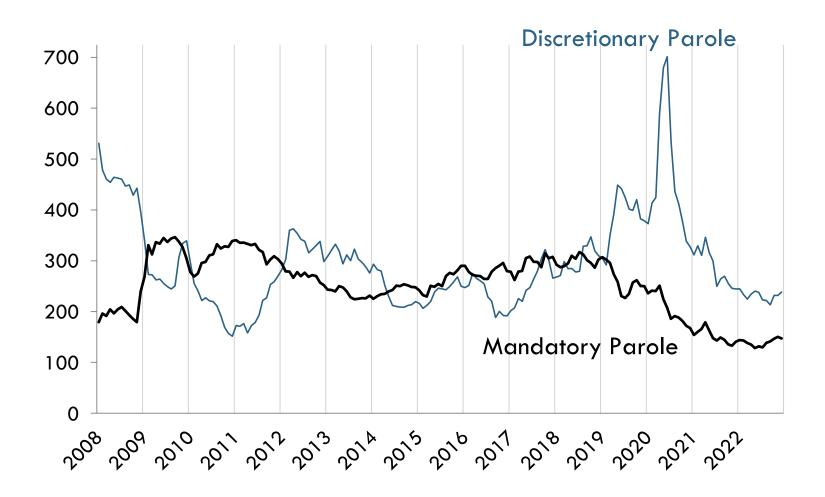


# New court commitments have risen; other admissions remain suppressed

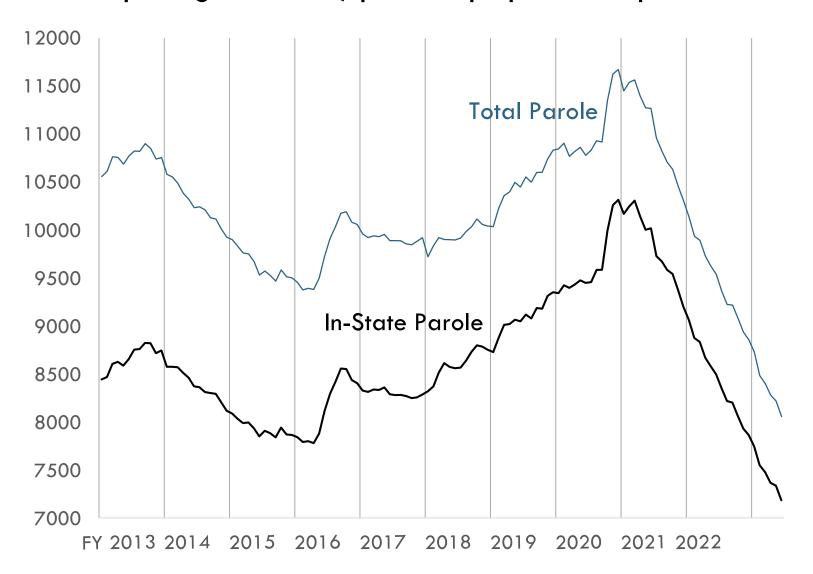


Source: Department of Corrections, Office of Planning and Analysis. Monthly data through December 2022.

#### Releases to parole show signs of flattening

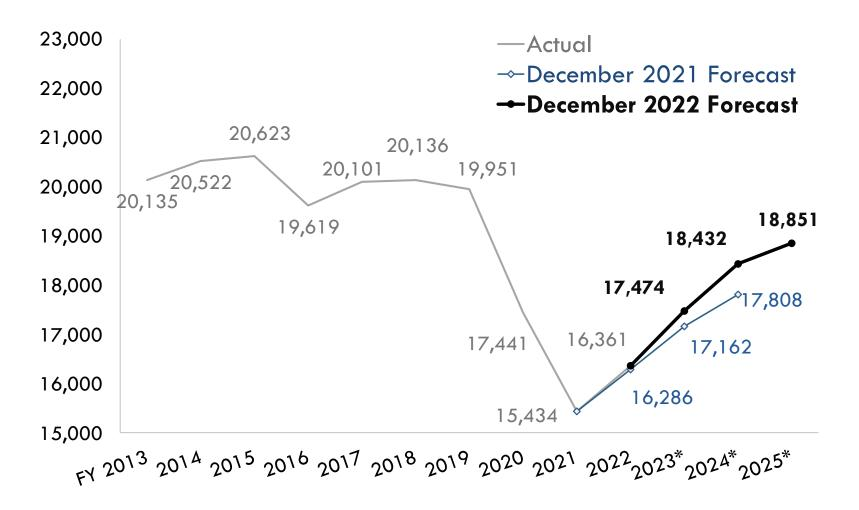


#### After spiking in 2020, parole population plummeted



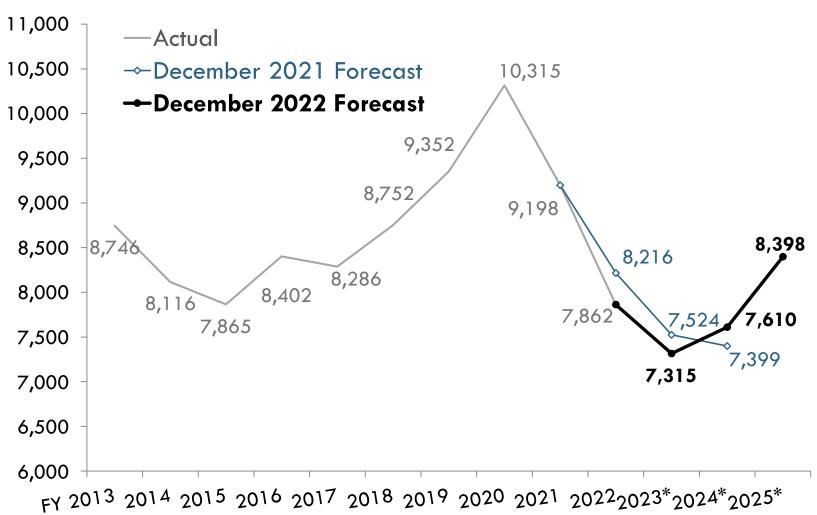
#### The prison population will increase in 2022

Adult Inmate Population Forecasts as of June 30



## Parole caseload has declined since June 2020, expected to rise again starting in FY 2023-24.

Adult Parole Caseload Forecasts as of June 30



#### Forecast uncertainty remains elevated

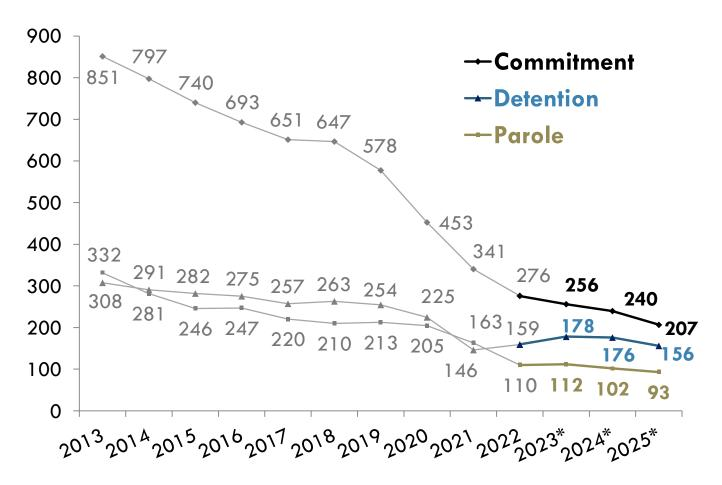
- This forecast always contains (bidirectional) error
  - Before 2020, current year forecast error averaged about
     1.7 percent, or 328 inmates
  - Current year forecast error from the 2021 forecast is 0.5 percent, or 75 inmates in June 2022
- Relative to last year, risks are lower, but remain elevated
  - Longer term impacts of legislative changes are emerging more clearly
  - Uncertainty remains elevated as the system is in transition
  - Small deviations in the timing and extent of assumed adjustments can contribute to large population changes
  - A key risk is staffing shortages and turnover affecting operations throughout the criminal justice system

### Youth Corrections Population Forecast



# DYS Populations falling with some fluctuations in the forecast period

Average Daily Populations



### **Corrections Population Forecast**

#### Questions?

#### Elizabeth Ramey

Principal Economist • Legislative Council Staff elizabeth.ramey@coleg.gov • 303-866-3522 www.leg.colorado.gov/lcs

