Colorado Department of Health
Care Policy and Financing

Presentation to the Joint Budget Committee

December 21, 2009





Department of Health Care Policy and Financing

HCPF Presenters

- Joan Henneberry, Executive Director
- Sandeep Wadhwa, MD, Medical & CHP+ Program Administration Office Director
- Sue Williamson, Client & Community Relations Office Director
- Phil Kalin, CIVHC Director
- John Bartholomew, Budget & Finance Office Director



Department of Health Care Policy and Financing

Federally designated agency to receive federal funds for Medicaid and CHP+

- Administers the following programs:
 - Medicaid
 - Child Health Plan Plus (CHP+)
 - Colorado Indigent Care Program
 - Old Age Pension State Medical Program
 - Comprehensive Primary and Preventive Care Grant Program
 - Primary Care Fund
 - Home and Community Based Services Medicaid Waivers

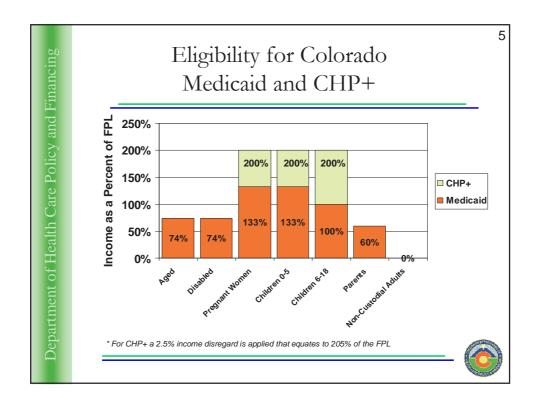


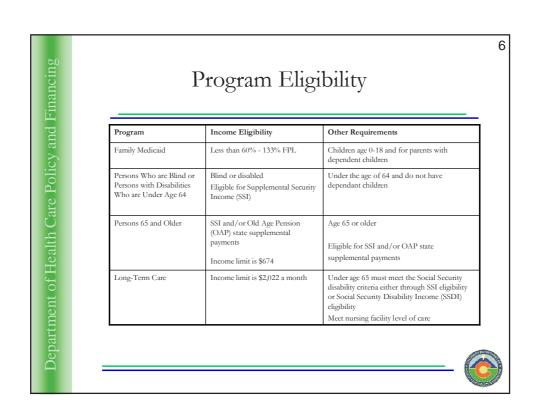
Internal Performance Improvement **Initiatives**

- Balanced scorecards for all offices with key performance metrics for outcomes, satisfaction, efficiency, access
- Internal audit function
- Contract management improvement
- Financial management system
- Project management tracking tool
- Risk management
- Legislative implementation status









Program Eligibility

Program	Income Eligibility	Other Requirements
Child Health Plan <i>Plus</i> (CHP+)	200% FPL and below	Low income children (18 years of age and younger) and pregnant women (19 years of age and older) Not eligible for Medicaid Do not have other health insurance
Breast and Cervical Cancer Program	Less than 250% FPL	Diagnosed through a Women's Wellness Connection site Between 40 and 64 years old No mammogram or Pap smear test in the last year No health insurance or it does not cover breast or cervical cancer treatment Not currently enrolled in Medicaid and are not eligible for Medicare
Colorado Indigent Care Program (CICP)	Less than 250% FPL	Cannot be eligible for Medicaid or CHP+ Must exhaust other insurance before CICP reimburses the health care provider



8

Department of Health Care Policy and Financing

Medicaid Benefits

"Mandatory" Items and Services

- Physician services and medical/surgical services of a dentist
- Lab and x-ray services
- Inpatient hospital services
- Outpatient hospital services
- Early and periodic screening, diagnostic, and treatment (EPSDT) services for individuals under 21
- Family planning
- Pregnancy related services
- Rural and Federally-Qualified Health Center (FQHC) services
- Nurse midwife services
- Nursing facility (NF) services for individuals 21 or over
- Certified Nurse Practitioner services
- Home health care services
- Transportation*

*Medicaid programs must provide assurance of transportation

"Optional" Items and Services

- Prescription drugs
- Clinic Services
- Psychologist services
- Adult dental services
- Physical therapy and rehab services Prosthetic devices, eyeglasses
- Primary care case management
- Intermediate care facilities for the mentally retarded (ICF/MR)
- Personal care services**
- Hospice services

**Only covered as HCBS waiver service



21-Dec-09 **HCPF** Hearing 4 of 46

Colorado Medicaid Waiver Programs

- Children's HCBS
- Children's Habilitation Residential Program (HCBS-CHRP)
- Children's Extensive Support (HCBS-CES)
- Children with Autism (HCBS-CWA)
- Pediatric Hospice Waiver (HCBS-PHW)
- Elderly, Blind, & Disabled (HCBS-EBD)
- Supported Living Services (HCBS-SLS)
- Persons with Developmental Disabilities (HCBS-DD)
- Persons Living with AIDS (HCBS-PLWA)
- Persons with Mental Illness (HCBS-MI)
- Persons with Brain Injury (HCBS-BI)

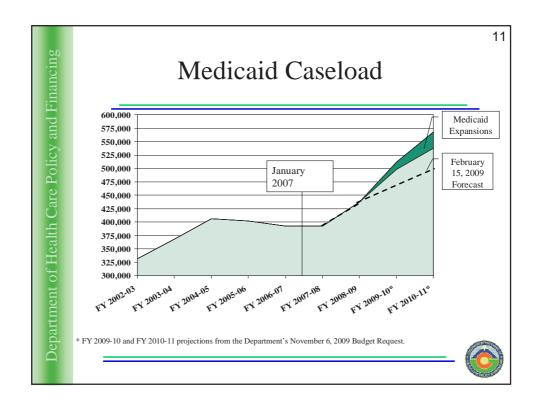


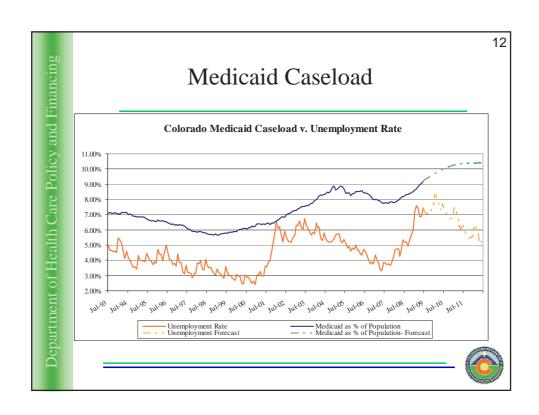
Colorado Medicaid Waiver Programs

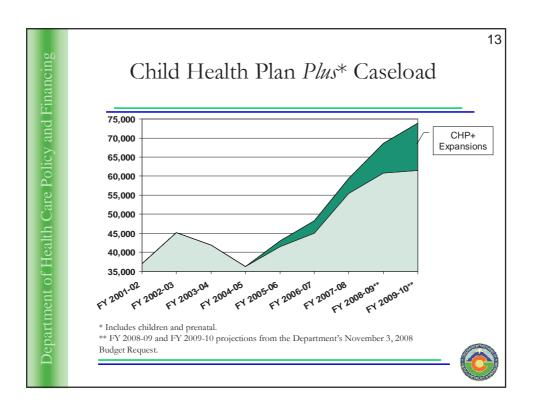
Waiver participants must be:

- medically qualified,
- certified for the waiver's institutional level of care,
- choose to enroll in the waiver as an alternative to institutionalization,
- in aggregate, cost Medicaid no more in the community under the waiver than clients would have cost Medicaid in an institution.
- and be financially eligible based on their income and assets.









Current Medicaid Caseload Highest enrollment in history – 487,000 25% caseload growth 70,000 children and women in CHP+ 45% caseload growth 40% served by safety net 70% - 90% physician participation 236,000 children in medical homes

2007

Delivering on the Promise

Established Preferred Drug List for Medicaid

- Launched Medical Home pilot program
- Expanded mental health benefits in the small group private market
- Invested in immunizations
- Launched anti-obesity & rural health initiatives with private sector partners

2008

- Expanded CHP+ eligibility*
- Provided Medical Homes for all Medicaid & CHP+ kids
- Began Eligibility Modernization
- Increased Medicaid reimbursement rates*
- Established CIVHC
- Made Health IT investment through CORHIO
- Required standard health plan ID cards
- · Established consumer resource website
- Launched CRICC program



16

15

Department of Health Care Policy and Financing

Primary Care Participation in Medicaid

	10/08	03/09	11/09
Family Practice	70%	72%	75%
OB/GYN	80%	81%	84%
Pediatrics	87%	88%	89%
Internal Medicine	76%	78%	79%

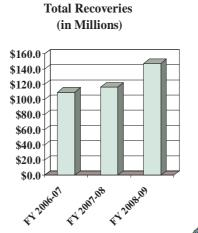
Peregrine Management Corporation, 2009



Department Recoveries

In the last three years, the Department has recovered over \$373 million in funds paid for fraud, waste, abuse and drug rebates.

Governor Ritter's GEMS projects have greatly enhanced the Department's ability to identify these funds.





17

Colorado Eligibility Modernization Project

- Goals of Eligibility Modernization
 - Increase enrollment and retention (and access to services)
 - Implement a variety of self-service options that make it easier for applicants to apply for health care programs
 - Ease workload burden on eligibility workers and increase worker satisfaction
 - Reduce application processing times and provide good customer service
 - Increase administrative efficiencies
 - Reduce administrative costs
 - Leverage existing technology (eliminate reliance on paper)
 - Design and implement effective policies



19

Strands of Eligibility Modernization

- Systems (CBMS)
 - Phase I Colorado Program Eligibility and Application Kit (PEAK) (October 2009)
 - Phase II PEAK online application (April 2010)
 - Intelligent Data Entry Fall 2010
 - Streamline Client Correspondence (ongoing)
 - Electronic interfaces with other state and federal databases
- · Business Process
 - Eligibility and Enrollment for Medical Assistance Programs (EEMAP) RFP
 - Electronic Document Management System (scanning, imaging, OCR, document retrieval)
 - Interactive Voice Response
 - · Workflow Management Process
 - Colorado Eligibility Process Improvement Collaborative (working with Medical Assistance sites to improve business processes)



20

HRSA State Health Access Program Grant

- Colorado Comprehensive Health Access Modernization Program (CO-CHAMP)
- "Champions" of policies that promote access to costeffective, high quality health care services
- \$42.9 million over 5 years
- 7 discrete projects



21

CO-CHAMP Projects

- CHP+ at Work statewide expansion (premium assistance)
- Health Access Program: Pueblo (3-share community)
- San Luis Valley Health Access Program (3-share community)
- Evidence-Based Benefit Design Pilot (private insurance market)
- Maximizing Outreach, Retention and Enrollment ("Health Care Affordability Act" (HB 09-1293) expansion populations)
- Eligibility Modernization (HB 09-1293 expansion populations)
- Benefit and Program Design (HB 09-1293 adults without dependent children and buy-in for people with disabilities)



22

Other Department Grants

- July 2007 December 2009
 - Grant Funding
 - \$51,390,805 awarded to Department
 - \$14,415,961 received to date
 - Grant Funded Activities
 - · Colorado Household Survey
 - · Community Outreach Projects
 - Eligibility Modernization
 - Emergency Room Diversion
 - CIVHC
 - Medical Home Pay for Performance Pilot
 - Technical Assistance
 - Recipient of five grants (health care reform initiatives, leadership, medical homes, state scorecard measures)



The root of the problem in health care is that the business models of almost all US health care organizations depend on keeping these three aims separate. Society on the other hand needs these three aims optimized simultaneously.

-Tom Nolan, PhD



24

Evolution of CIVHC

- From the Blue Ribbon Commission for Healthcare Reform (208): "...creation of an inter-agency, multi-disciplinary group to facilitate and implement strategies to improve quality and contain costs."
- From Governor Ritter's Executive Order 005-08: "...develop a structured, well-coordinated approach to improving quality, containing costs, and protecting consumers in health care..."



26

Ith Care Policy and Financing

Evolution of CIVHC (cont.)

CIVHC planning process included leaders from:

- Consumer groups
- Business groups
- Dept/Divisions of Public Health, Insurance, DPA
- Health care providers
- Health insurance carriers
- Health care organizations
- The Office of the Governor



Evolution of CIVHC (cont.)

Areas of research:

- Payment reform
- Data gathering, analysis, and distribution
- Consumer engagement and activation
- Health care delivery system improvements
- End of life care



Department of Health Care Policy and Financing

The Result - CIVHC

The Center for Improving Value in Health Care (CIVHC) is a <u>public/private coalition</u> created to develop and implement <u>statewide</u> strategic initiatives that will <u>improve the health of Coloradans</u>, <u>contain costs</u>, and <u>ensure better value for health care received</u>.



CIVHC Advisory / Task Forces Created

- Consumer Engagement
- Aligning Benefits and Financing
- Data Sharing for Performance Measurement

Task Forces:

- Improving Access to Palliative Care Services
- Decreasing Unnecessary Acute Care Utilization (Emergency Department/Hospital Admissions)
- Reducing Avoidable Hospital Readmissions



31

Role of CIVHC

- 1. Establish Big and Audacious Goals/Objectives
 - Capture the imagination
 - Create sense of urgency (we do it or have it done to us)
 - Measureable and time bound
 - Look more through lens of businesses/consumers
 - Position Colorado to be a leader in health care outcomes and in supporting businesses/consumers



Role of CIVHC

- 2. Serve as the statewide entity for promoting health, and facilitating and tracking high quality, cost-effective health care
- 3. Identify gaps, barriers, successful practices and opportunities



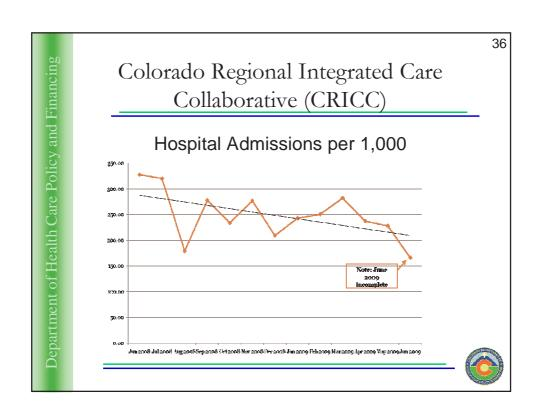
Role of CIVHC

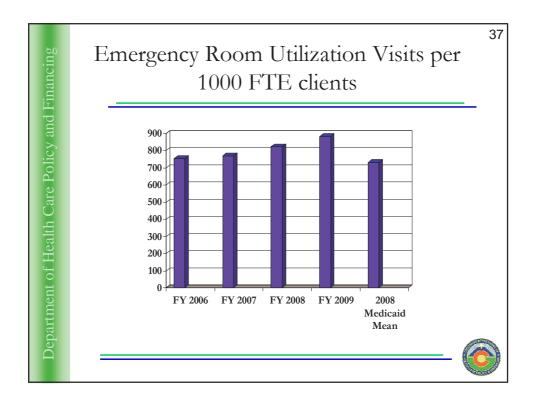
- 4. Set structure and actions to maximize multiple stakeholder involvement. Multi-pronged approach to issues:
 - Develop capacity to do big system change
 - Bring key leaders to the table
 - Engage multiple stakeholders at one time on key goals
 - Mobilize resources across state and country
 - Pilot across multiple payers, providers and populations
 - Leverage with capacity to bring CIVHC–related covered lives

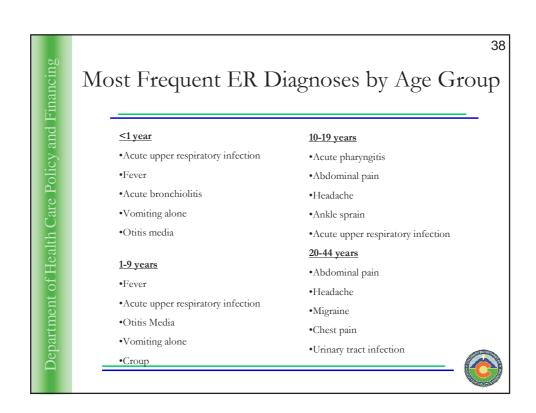


CIVHC Long Term Goals (Draft) Consumer-Centered **Improved** Bending the Increased Experience Population Health Cost Curve Transparency By 2015, Colorado is in By 2015, Colorado is in By 2015,: premium By 2014, cost, quality, nation's top quartile in nation's top quartile of increases track at and safety data for all measures related to measures related to: same rate as CPI providers is publicly patient-centeredness (without shifting available statewide. Access including: Quality of services costs). •Timely access Healthy behaviors and Additionally: Communication personal accountability Reduce variability of Participation in cost across Colorado health decisions Customer service Improve statewide ranking on cost Example of Measures: Example of Measures: Example of Measures: Example of Measures: Consumer Assessment Commonwealth Fund, Measures of regional Regional cost of Healthcare Colorado Health Report cost variability variability **Providers and Systems** Card, HEDIS Rankings nationally National rankings (e.g. Dartmouth Atlas) (e.g. Dartmouth Atlas)

DRAFT OF KEY STRATEGIC INITIATIVES						
STRATEGIC	INTERIM	ROLE OF	LONG TERM GOALS			
INITIATIVES	OBJECTIVES	CIVHC	Consumer- Centered Experience	Improved Population Health	Cost Containment	Accountability & Transparency
DATA Create an All Payer Claims Database	APCD Legislation for 2010 Session Implement APCD by July, 2011	Lead effort; make business case; secure funding; engage stakeholders; define org. structures and goals; complete implementation	Provides access to info that helps consumers make informed decisions about cost and quality of their care	Assess disparities, identify cost- effective, quality care; Allows for targeted population health initiatives	Allows patients to find best value for care; Provides providers and businesses data for peer comparison; Gives businesses data to design benefits based on price and quality	Provides the info needed for individuals and businesses to make appropriate, informed decisions
PAYMENT REFORM Lead the transformation for the way health care is paid for in CO	All payer initiatives (by the slice) Maximize provider participation Comprehensive payment system in place by 2016	Identify initiatives; bring to scale; integrate with initiatives already in place	Providers are incentivized to provide decision support and coaching for their patients	Provider incentives aligned with improving health status of their patients	Reduction in overutilization of services; Move from a fee for service system	Encourages collaboration and shared responsibility among providers; Focuses on evidence-based medicine
FEALTH CARE DELIVERY SYSTEM Integrate care coordination initiatives Develop structures to support integration Tie initiatives to payment reform	Increase in access to palliative care Reduction of avoidable readmission rate within 30 days of discharge Reduction in unnecessary ED/hospital inpatient rate	Bring focus; identify measures; engage partners; bring to scale; integrate with other initiatives	Consumers receive appropriate level of care in the best setting at the right time	Initiatives lead to improved access to primary care/ preventive care	Reduction of ED use, avoidable readmissions, and increased access to palliative care proven to reduce HC costs	Provides clear accountability and more integration; Ability to track cos and quality of accountable entities
EALTHY BEHAVIORS Engagement Activation Outcome Measures	Engage and activate consumers and employers Integration of community and public health initiatives	Bring focus; engage partners; identify measures; develop action plans; integrate with other initiatives	Consumers are activated to demand patient-centered care, learn to take responsibility for their health	Improved health status as a result of increased health literacy; Access and incentives for care coordination and prevention	Improved health behaviors can lead savings of 20% of health care costs	Ability to provide data and info leading to increased access to services and activation of consumers







ER Workgroup to Decrease Utilization

- Formed a multi-disciplinary team to advise on ways to decrease utilization
- Sent letters to high ER use clients encouraging them to use primary care providers and nurse advice line
- Adding nurse advice line prominently to eligibility card



Readmissions

- Rate of Hospital Readmission within 30 Days: 12.6%
- Over \$30 million per year
- The Department is working to identify those areas with the greatest potential to be significantly lowered.
- - Enforcement of 24-hour readmissions payment policy
 - BHO & Rocky Mtn. Health Plan: Contracts contain performance standards for readmission rates.
 - Stakeholder committee working to establish hospital performance payments has consensus on incentive payments for readmission
 - Dr. Judy Zerzan is co-chairing a national workgroup of state Medicaid agencies working on lowering rates of readmission.



Department Progress FY 2009-10 Medicaid Program Efficiencies

- Serious Reportable Events
 - Implemented October 1, 2009
 - Improvement in quality expected
 - All CO hospitals cooperating with program
- Fluoride Varnish
 - Implemented July 1, 2009
 - Treated 14,300 children
- Benefit Collaborative
 - Women's health services, pediatric dental, echocardiogram, therapies (speech, OT, PT)



43

Department Progress

- Provider Volumes and Rate Reductions
 - Updated provider codes to below 100% of Medicare rate after Medicare rate reductions
- Enroll eligible Veterans in VA health care system
 - Identified 3,100 potential clients
 - · Working with VA outreach



Colorado Accomplishments in Long Term Care

- Enactment of HB 09-1103 authorizing the pursuit of presumptive eligibility for long term care clients.
 - Working with CMS on implementation options
- Initiated a work group with Colorado Division of Housing, Colorado Housing Finance Authority, and advocates to address housing issues for LTC eligible clients.
 - identify and solve barriers in accessing housing
 - expand housing options



45

Colorado Accomplishments in Long Term Care

- Executive Order Directing Development of Olmstead Plan signed in June 2009
 - Workgroup to deliver plan to build community capacity and promote health, functioning and selfsufficiency by July 1, 2010.
- Expand Care Transition Services to clients in MI waiver in FY2009-10



46

Colorado Health Care Affordability Act

- Authorizes Department to assess and collect hospital provider fees
 - Creates a sustainable funding source
 - Increase Medicaid hospital rates and CICP payments
 - Reduce cost-shift to private payers
 - Quality incentive payments
 - Increase Expand Medicaid and CHP+ eligibility, expand health coverage to the uninsured
 - Pay Department's administrative costs
- Creates Oversight and Advisory Board



Where Do the Funds Go?

Hospital Reimbursement

- Medicaid inpatient rates up to 100% of Medicare rates and Quality Incentive Payments
- Medicaid outpatient rates up to 100% of costs
- CICP rates up to 100% of costs

Upon CMS Approval in Spring 2010



49

Where Do the Funds Go?

Expansion of Public Health Care Programs

- -Medicaid parents up to 100% FPL
- −CHP+ children up to 250% FPL Spring 2010
- -CHP+ prenatal up to 250% FPL
- -Disabled Buy-In up to 450% FPL → Summer 2011
- -Adults without dependent children Early 2012 up to 100% FPL
- -Continuous eligibility for Spring 2012
 Medicaid children



50

Reduction to Cost Shift

- The implementation of the hospital provider fee will reduce the need for hospital providers to shift uncompensated care costs to private payers, and ultimately employers, in the following ways:
 - Higher rates for public insurance clients.
 - Reducing the number of uninsured.
- Measurement of cost to payment ratio by payer
 - Report the difference between costs and payments for each of Medicare, Medicaid, and private insurance

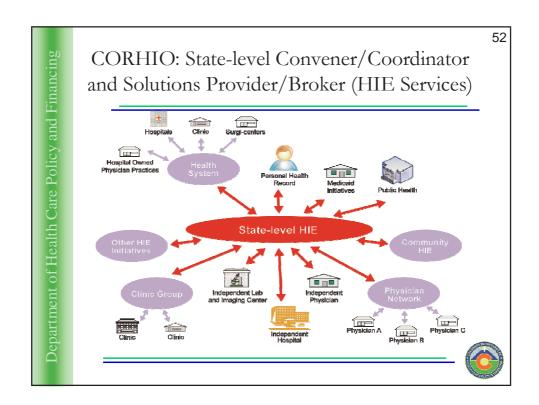


Current Model

- Submitted to CMS in September 2009
- Questions received in December 2009
- Approval Expected in April 2010
- FY 2009-10 Model
 - Hospital Provider Fee Model is expected to generate
 \$210 million in new federal funds
 - Approximately \$87 million in new direct reimbursements for serving Medicaid and uninsured clients



51



ARRA... A Massive Stimulus for Health IT Adoption & HIE Expansion

Appropriations for Health IT

\$2 billion for loans, grants & technical assistance for:

- National Resource Center and Regional Extension Centers
- EHR State Loan Fund
- Workforce Training
- · Research and Demonstrations

Appropriations for HIE

At least \$300 million of the total at HHS Secretary's discretion for HIE development

- Funneled largely through States or qualified State-designated entities
- For planning and/or implementation

New Incentives for Adoption

New Medicare and Medicaid payment incentives for HIT adoption

- \$20 billion in expected payments through Medicare to hospitals & physicians
- \$14 billion in expected payments through Medicaid
- ~\$34 billion expected outlays, 2011-2016

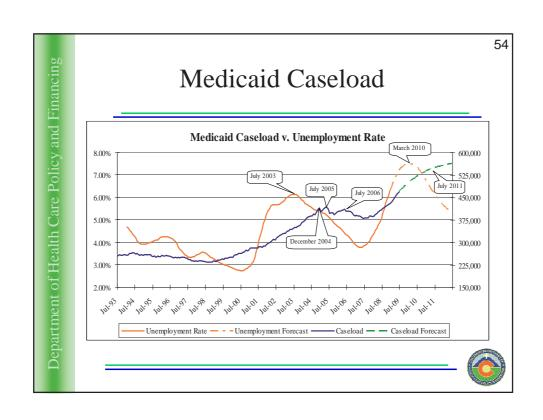
Community Health Centers

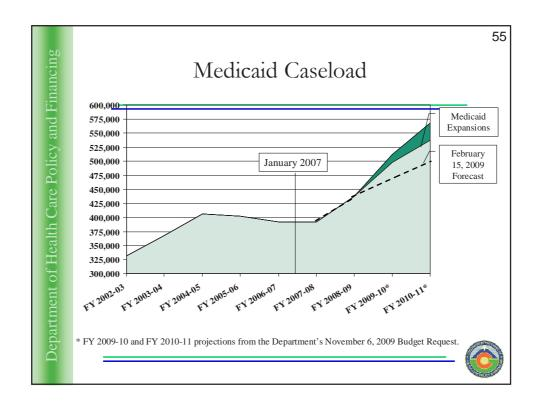
\$1.5 billion in grants through HRSA for construction, renovation and equipment, including acquisition of HIT systems

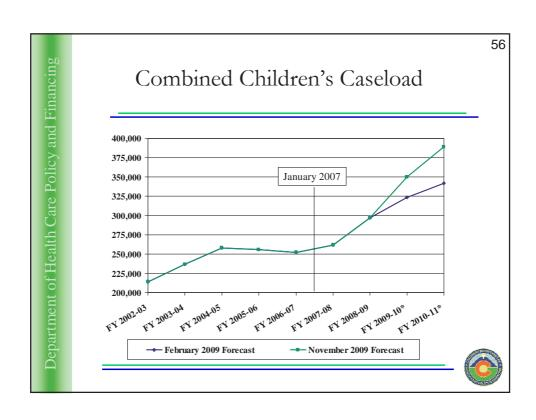
Broadband and Telehealth

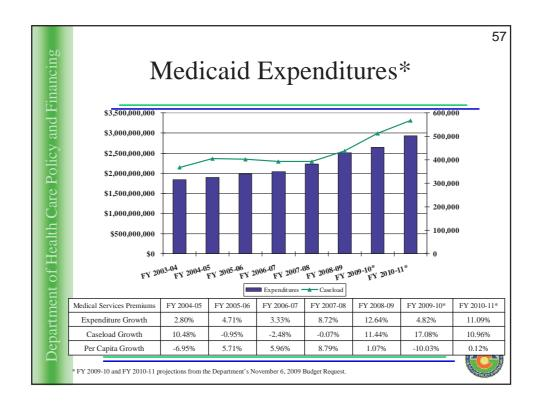
\$4.3 billion for broadband & \$2.5 billion for distance learning/ telehealth grants

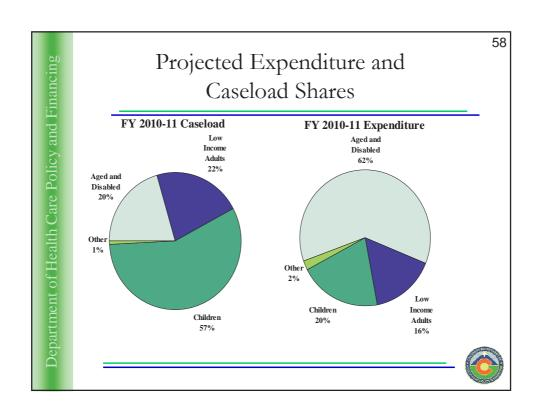












59

FY 2009-10 Budget Reductions July, September, and December 2009

- Reduced \$299 million total funds, \$218 million General Fund from the FY 2009-10 Budget
 - Medicaid Provider Rate and Volume Reductions
 - Almost 4.5% in rates, plus additional utilization controls
 - Safety Net Reductions
 - Elimination of State-Only Grant Programs
 - Used ARRA/Enhanced FMAP to refinance General Fund where possible
 - MMIS Payment delays to prevent further rate/program reductions
- · Limited the amount of federal funds lost to cuts



FY 2009-10 Budget Reductions

HCPF Reductions and Cuts (Totals in Millions)	Total Funds	State Funding
Provider Reductions		
Provider Rate Reductions and Program Efficiencies	(\$117.4)	(\$46.2)
Indigent Care Program Reductions	(\$41.6)	(\$31.6)
Administrative Reductions	(\$0.9)	(\$2.2)
Financing		
SB 09-264 ARRA/FMAP Reductions	\$0.0	(\$31.6)
Hospital Fee Financing from ARRA	\$0.0	(\$41.4)
Payment Delays		
SB 09-265 MMIS Delays	(\$94.7)	(\$43.7)
Additional Payment Delay	(\$44.8)	(\$21.2)
Total Reductions	(\$299.4)	(\$217.9)
ARRA Enhanced FMAP	\$0.0	(\$415.0)
Grand Total Savings	(\$299.4)	(\$632.9)

FY 2010-11 Proposed Budget Reductions

- \$194.4M Total Funds, \$329.4M State Funds
 - o Payment Reform (COPPR) \$2.5M TF, \$0.7M State Funds
 - o Medicaid Efficiencies \$10.1M TF, \$4.5M GF
 - · Home Health unit billing change
 - o Delay MMIS Payments \$143.3M TF, \$72.6M State Funds
 - o Medicaid Reductions \$38.5M TF, \$28.3M State Funds
 - 1.0% Provider Rate Cuts \$29.1M TF, \$12.0M State Funds
 - Restrictions to Optional DME \$2.3M TF, \$1.2M State Funds
 - Nursing Facility Per Diem GF Cap Reduction \$3M TF, \$13.7M GF
 - Reduce BHO Capitation Rates 2.0% \$4.1M TF, \$1.6M State Funds
 - o ARRA Enhanced FMAP \$223.3M State Funds



Department of Health Care Policy and Financing

Future Medicaid Growth

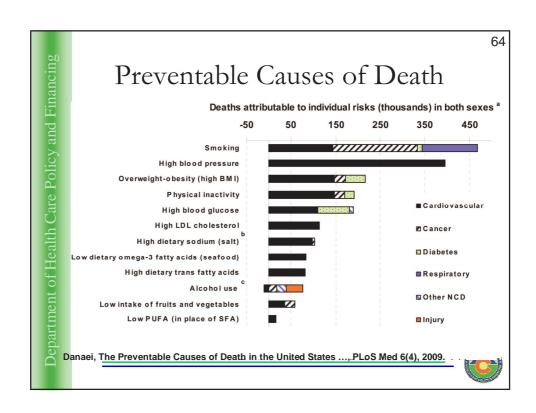
- Despite more than double the amount of cuts in the previous recession, Medicaid will continue to grow at a high rate in the future because of economic conditions and increasing health care costs.
- In order to permanently control costs, there must be a strong focus on measures that maximize the value received for each dollar spent.

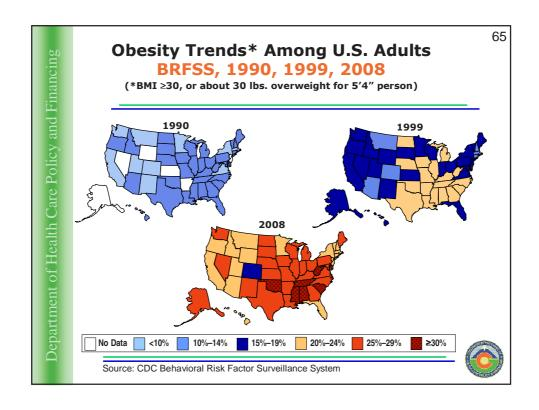


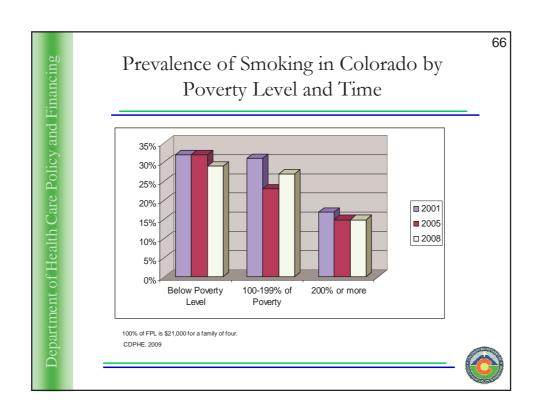
Maximizing Value

- Maximize health, functioning and selfsufficiency of all clients
- Optimize efficiency in the expenditure of taxpayers' money
- Balance these goals by maximizing value in Medicaid

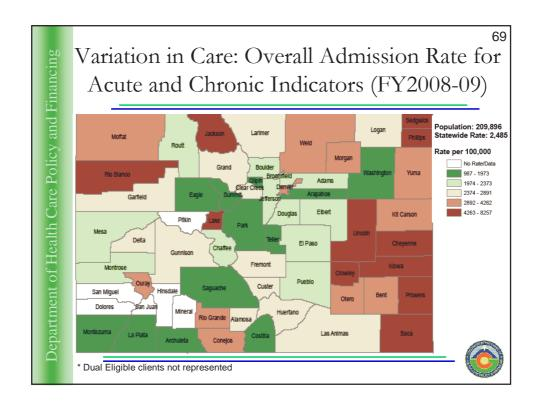


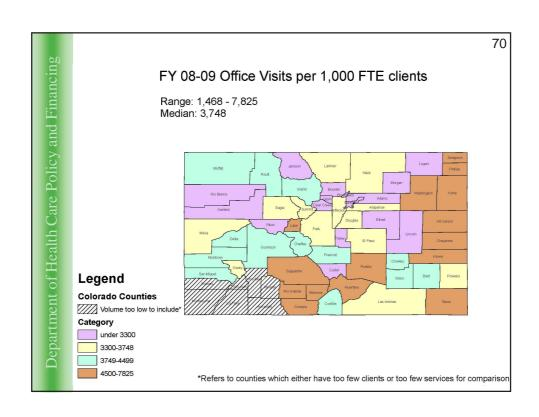






Maximizing Value Maximize health, functioning and self-sufficiency of all clients Optimize efficiency in the expenditure of taxpayers' money Balance these goals by maximizing value in Medicaid





How we compare...

CO Medicaid utilization is higher than national averages - for ambulatory and acute care

2009 Healthcare Effectiveness Data and Information Set (HEDIS) Benchmarking	Colorado Medicaid FFS*	2008 HEDIS Nat'I Medicaid Average
Ambulatory Care Visits/1000 member months**		
Outpatient*	368.9	317.8
ED	63.9	60.9
Ambulatory surgery	11.2	5.5
Observation stays	2.5	2.0
Inpatient Utilization		
Discharges/1000 mm	11.8	8.3
Days/1000 mm	45.9	30.6
Average Length of Stay	3.9	3.6



 ^{*} Includes Primary Care Provider Program.
 ** Does not include federally qualified health centers

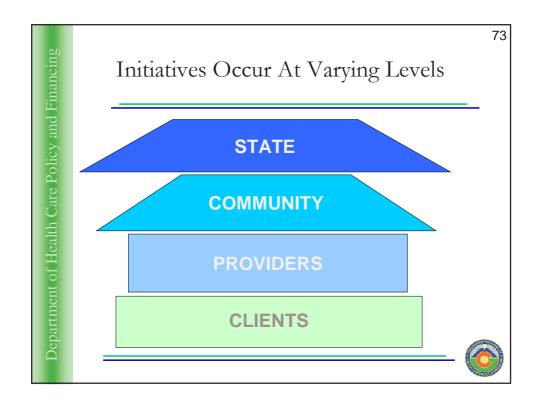


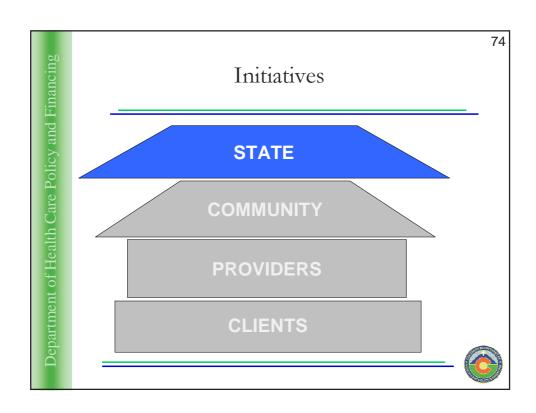
Department of Health Care Policy and Financing

Maximizing Value

- Maximize health, functioning and selfsufficiency of all clients
- Optimize efficiency in the expenditure of taxpayers' money
- Balance these goals by maximizing value in Medicaid







Utilization Review Reform

75

- Department's UR systems are outdated
- Proven and rapid means of safely controlling medical spend
 - UR = 3.5 ROI *
 - New radiology review yielding 11% reduction in claims
 - Next hospital outpatient, outliers, specialty, additional therapies
- An increase of \$118,359 total funds, with a reduction of \$11,201 General Fund in FY 2010-11

* The Society of Actuaries: 2004

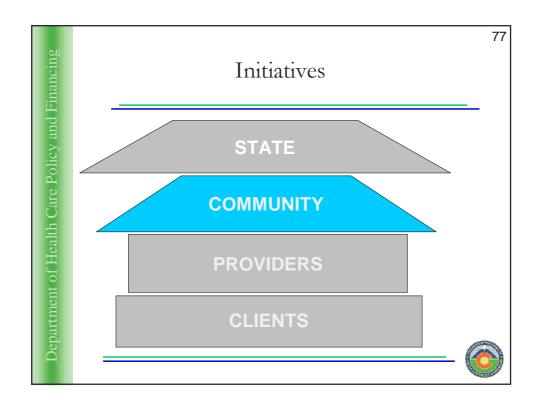


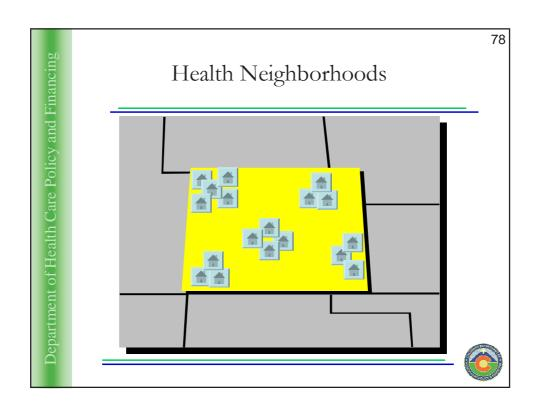
e Policy and Financing

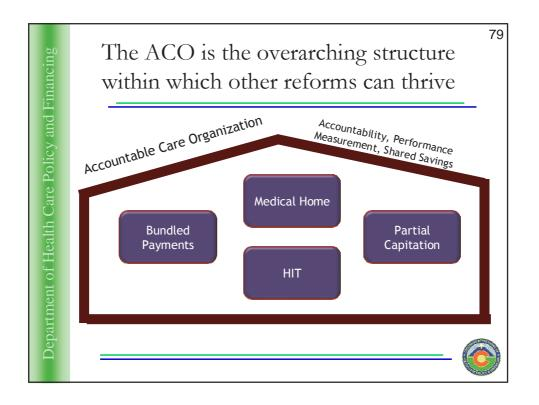
Evidence Guided Utilization Review (EGUR) Strategy

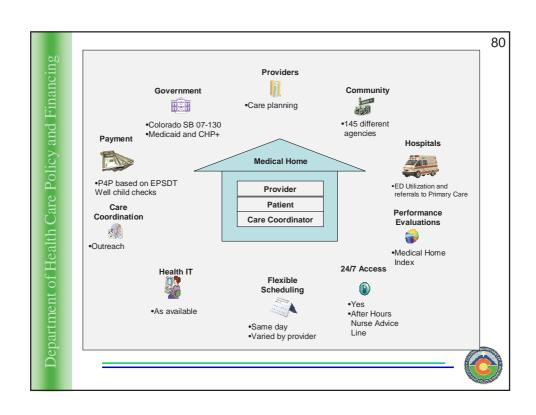
- Re-procurement of QIO July 1, 2010, including vendor consolidation
- Implementation of systems and technologies that:
 - Lower Department costs for manual reviews
 - Lower provider administrative burden
 - Build evidence-based standards into work flows
- Stepwise approach with other initiatives
 - Pharmacy auto-PA as platform for additional PAR systems
 - Coordinated provider Web portal











Department Progress Accountable Care Collaborative

Client

- Establish a usual source of primary care for all Medicaid clients
- Coordination across care settings, including social services
- Emphasis on promoting health and functioning

Providers

- Financial support for caring for complex clients
- Social and care management support for clients
- Share in cost-savings

• State Benefits

- Outcomes driven reduce costs and improve population health
- Allow regional entities to organize health neighborhoods
- Regional pilots to benchmark success

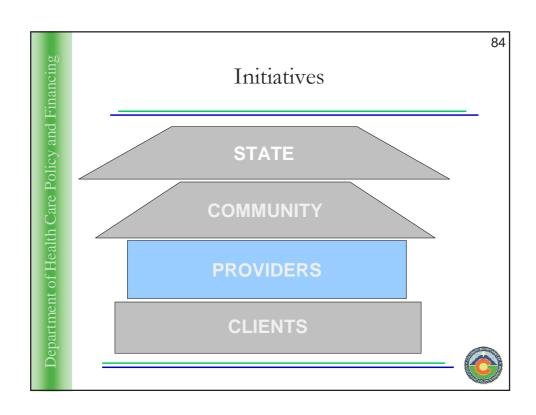


How does ACC reduce expenditures?

Through systematic efforts to improve outcomes and reduce costs across the community:

- Using appropriate workforce
- Improved care coordination
- Reduced waste (i.e. duplicate testing)
- Internal process improvement
- Informed patient choices
- Chronic disease management
- Point of care reminders and best practices
- Actionable, timely data
- Choices about capacity



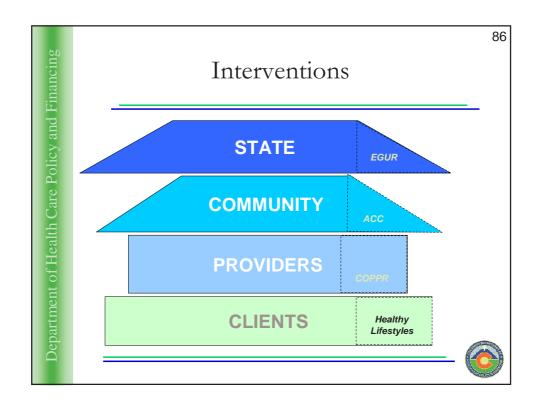


Coordinated Payment and Payment Reform (COPPR)

- Two main features to COPPR:
 - Investment in Payment Reform
 - The Department intends to develop payment methodologies which reward outcomes, instead of just billing
 - Federally Qualified Health Centers, waiver services, physicians
 - Savings from Coordinated Billing and Payments
 - Ensuring clients who are eligible for Medicare get enrolled in Medicare
 - Ensuring that the right providers pay for the right services
- Systematic, sequential effort to move away from Fee For Service pricing
- Estimated savings of \$2.5 million total funds, \$500,000 General Fund in FY 2010-11



85



Connecting the Dots • Household Survey • CORHIO • Eligibility Modernization • Efficiencies and cost-containment • Provider recruitment and retention • Better care management • CIVHC and Payment Reform • Cost-effective, Optimized Client Health and Functioning

2010 - 2015

- Medicaid Efficiencies Act
- All Payer Claims Data Base
- Preparation for National Reform
 - Analyze and score impact for CO
 - Insurance Regulations
 - Medicaid Expansions
 - Designing an Exchange
 - Pilot Programs
 - Service delivery & payment reform



89

Department of Health Care Policy and Financing

"Colorado is one of the states best positioned to move forward with health care delivery system reforms and coverage expansion necessary to both increase access to care and help bend the cost curve."

-Len Nichols

Len Nichols, PhD, directs the health policy program at the non-partisan New America Foundation



For more information please visit our Web site:

colorado.gov/hcpf