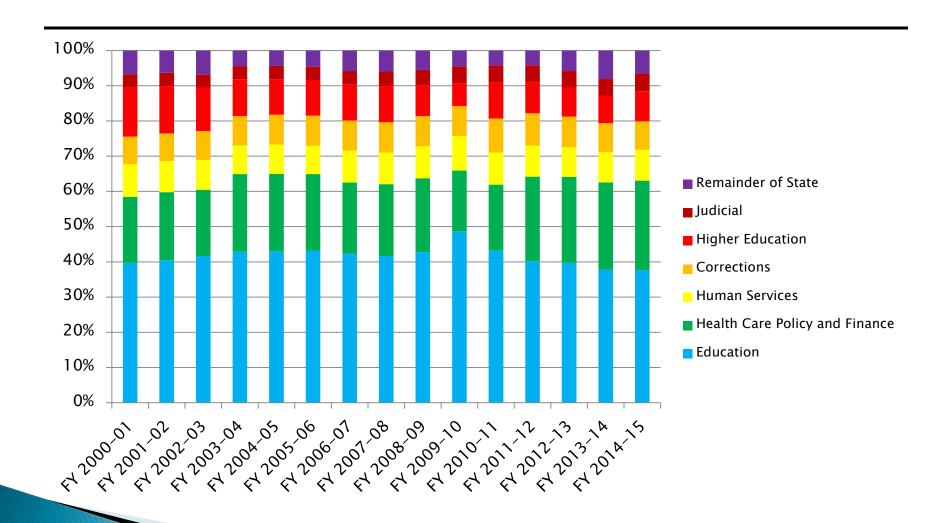
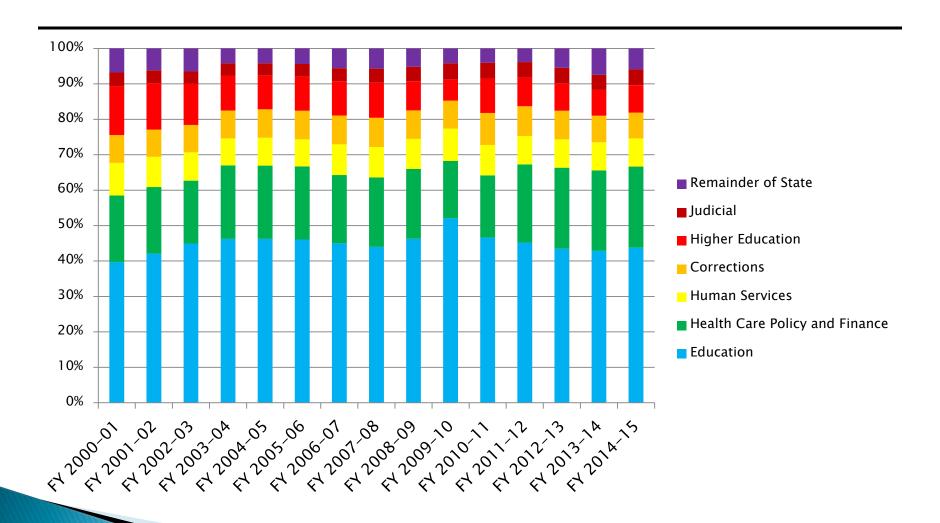


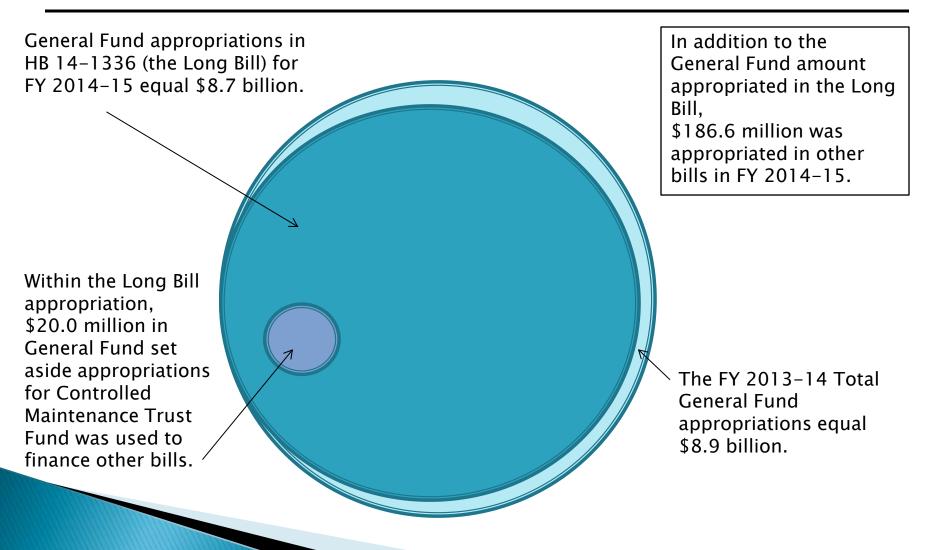
Proportional History of General Fund in the Six Largest Departments



Proportional History of General Fund in the Six Largest Departments Education includes State Education Fund



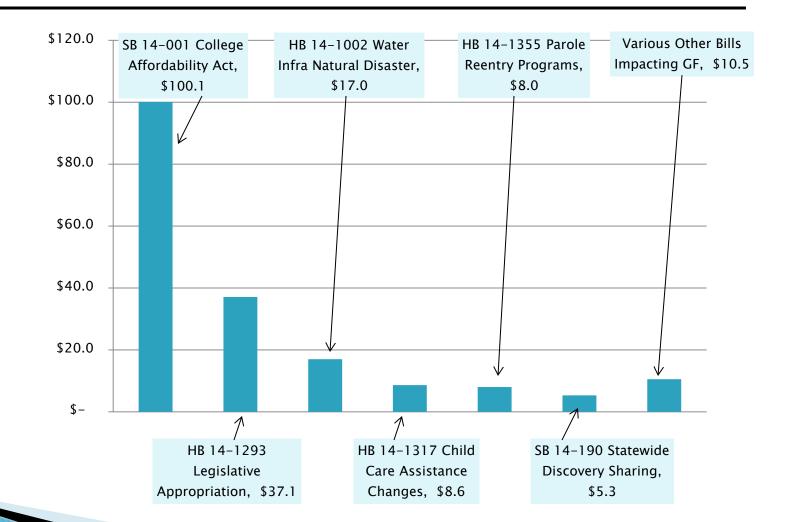
Comparison of FY 2014-15 General Fund Appropriated to the General Fund Appropriated in HB 14-1336



12-Nov-14


FY 2014-15 General Fund Appropriations in Addition to the Amount in the Long Bill (\$ in Millions)

The General
Assembly passed
several bills equal
to a net increase of
\$186.6 million GF
in addition the GF
amount
appropriated in
the Long Bill

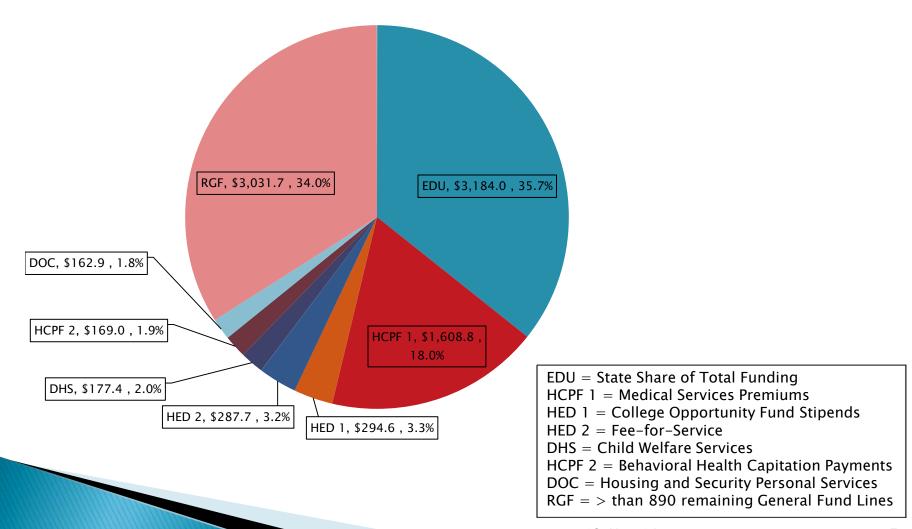


FY 2014-15 General Fund Transfers from the Controlled Maintenance Trust Fund Set Aside in the Long Bill (\$ in Millions)

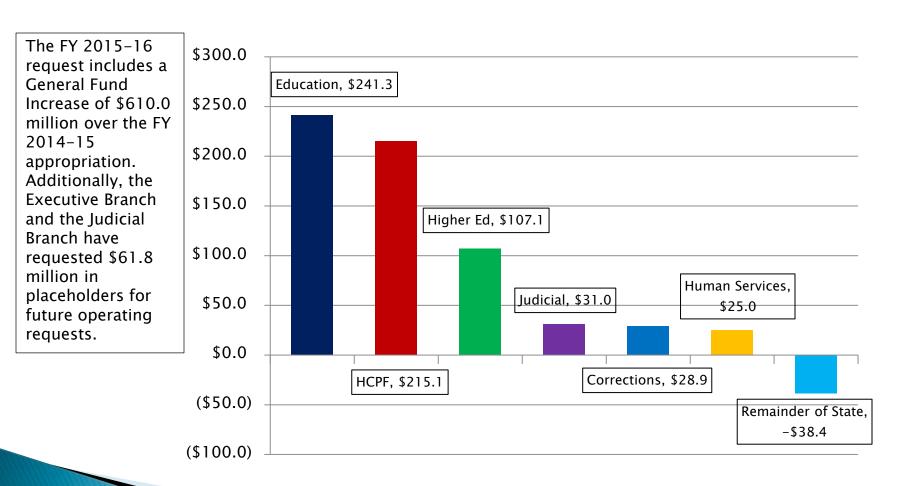
The General Assembly passed several bills in the 2014 Session that utilized the \$20.0 million General Fund appropriation that was set aside for legislation in a Controlled Maintenance Trust Fund appropriation in the Long Bill to finance legislation during the session.



FY 2014-15 General Fund Appropriations by Largest Line Item (\$ in Millions)

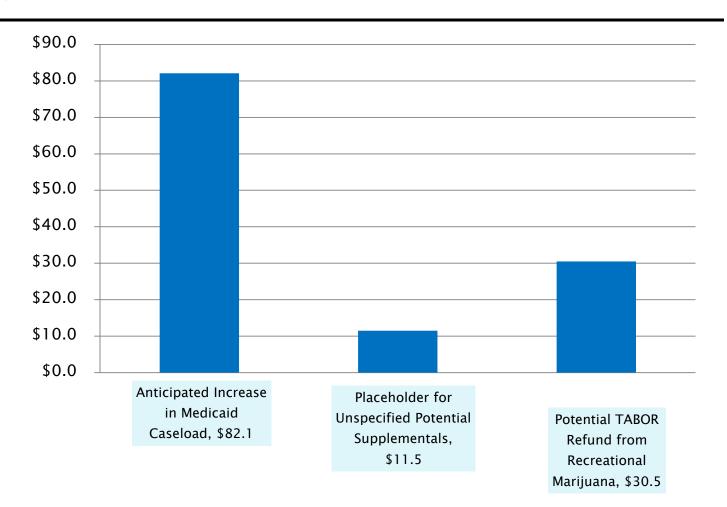


FY 2015-16 Requested General Fund Increases by Department (\$s in Millions)

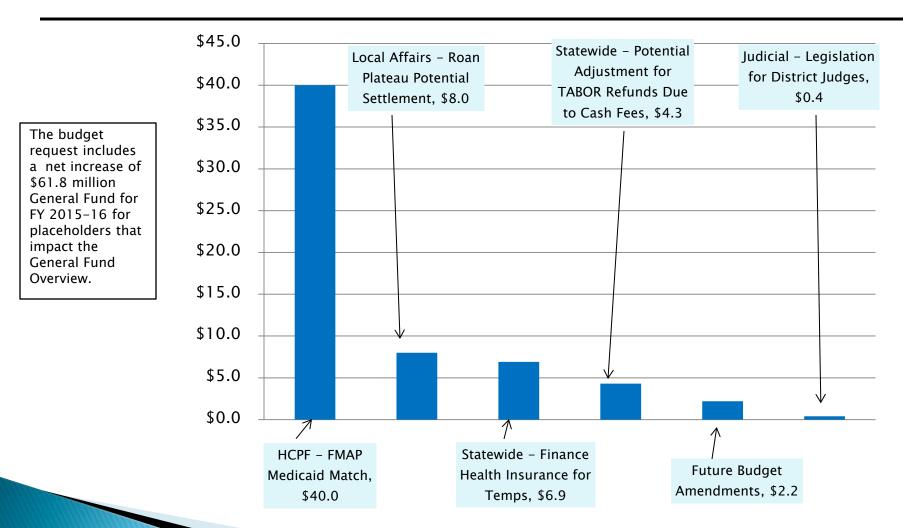


Other Placeholder Requests that Impact the General Fund in FY 2014-15 as Reflected on the General Fund Overview (\$ in Millions)

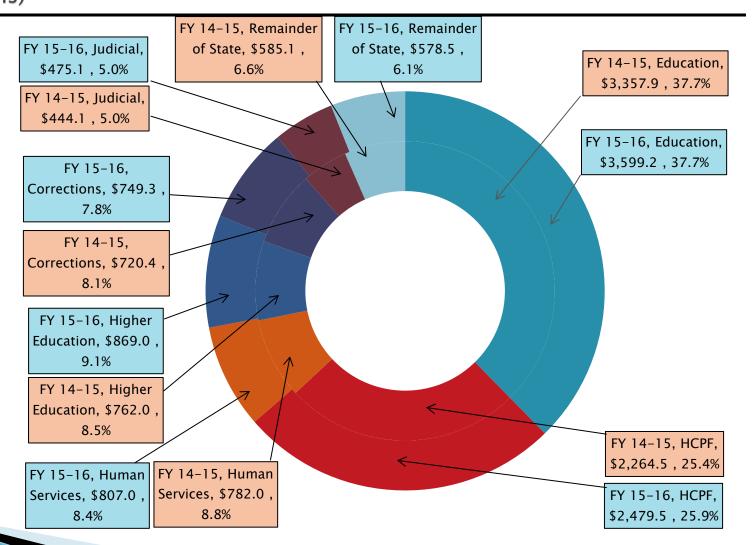
The budget request includes a net increase of \$124.1 million General Fund for FY 2014-15 for placeholders that impact the General Fund Overview.



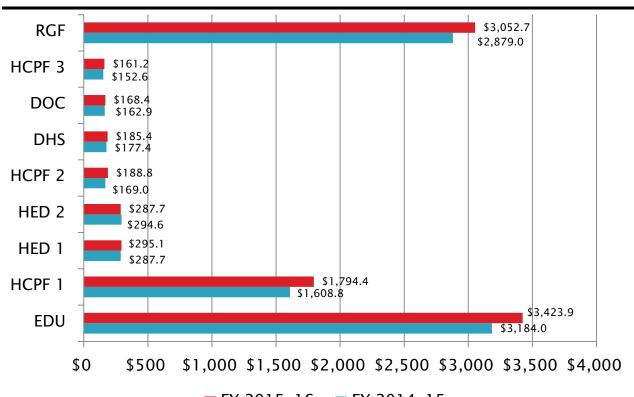
Other Placeholder Requests that Impact the General Fund in FY 2015-16 as Reflected on the General Fund Overview (\$ in Millions)



Proportional Comparison of FY 2014-15 and FY 2015-16 by Department (\$ in Millions)



Comparison of FY 2014-15 General Fund Appropriation and FY 2015-16 General Fund Request by Largest Line Item (\$ in Millions)



FY 2015-16 FY 2014-15

> EDU = Education State Share of Total Funding HCPF 1 = HCPF - Medical Services Premiums

HED 1 = Higher Ed - COF Stipends

HED 2 = Higher Ed -COF Fee-for-service

HCPF 2 = HCPF - Behavioral Health Capitation for Medicaid Clients

DHS = Human Serv - Child Welfare Services

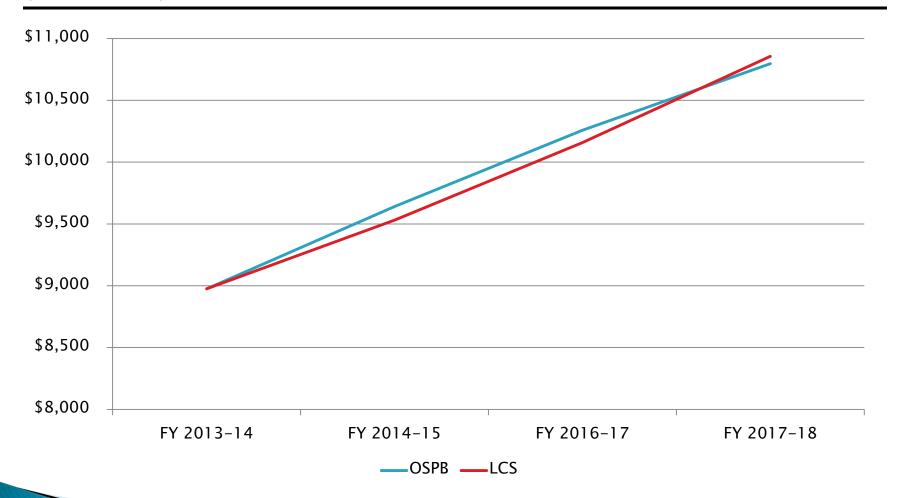
DOC = Corrections - Housing & Security Personal Services

HCPF 3 = HCPF - Adult Comprehensive Services for People with Disabilities

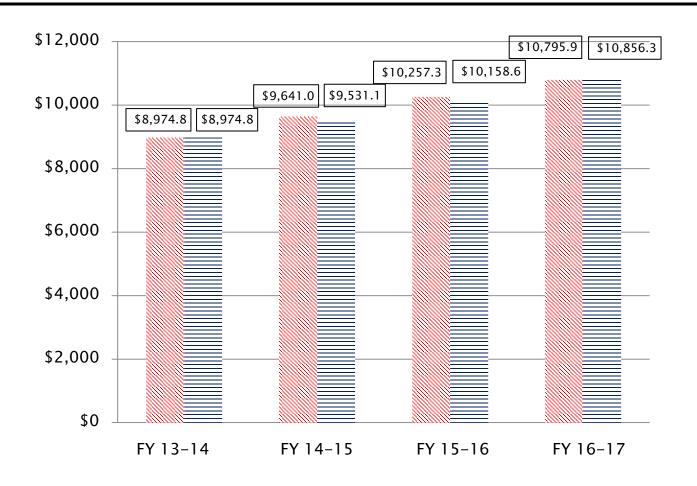
RGF = Remaining GF Line items

12-Nov-14 12

Total Gross General Fund September Revenue Projects OSPB Compared to LCS FY 2013-14 through FY 2016-17 (\$ in Millions)

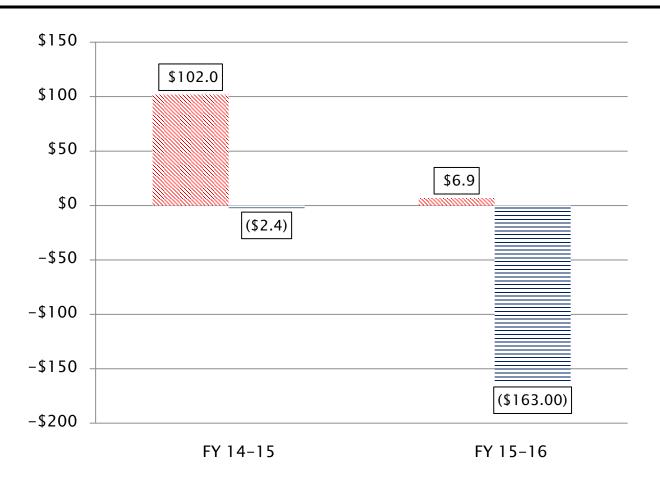


Comparison of OSPB and LCS General Fund Revenues Based on September 2014 Revenue Forecast (\$ in Millions)



SOURCE STATE SOURCE STATE OF THE SOURCE STA

Comparison of OSPB and LCS General Fund Moneys in (Deficit)/Excess of General Fund Reserve Based on September 2014 Revenue Forecast (\$ in Millions)



 \otimes OSPB \equiv LCS

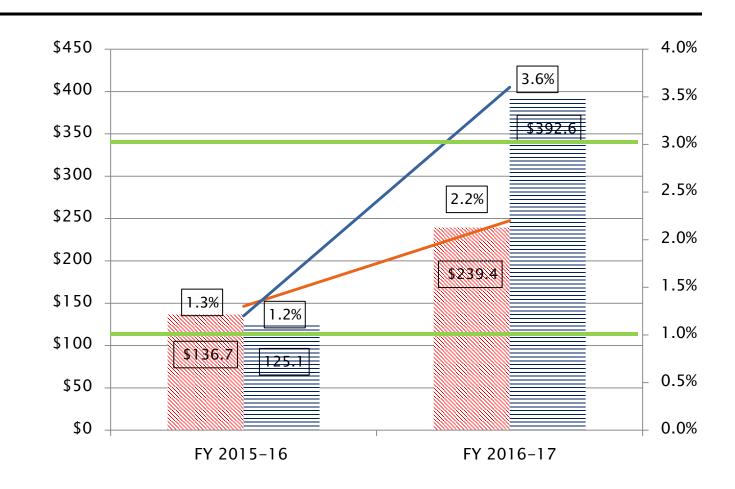
TABOR Refunds and Their Percentage of Total General Fund Revenues Based on September 2014 Revenue Forecast (\$ in Millions)

Based on the OSPB September 2014 projections, the TABOR refund would equal:

- 1.3% of Total General Fund Revenues for FY 2015-16
- 2.2% of Total General Fund Revenues for FY 2016-17

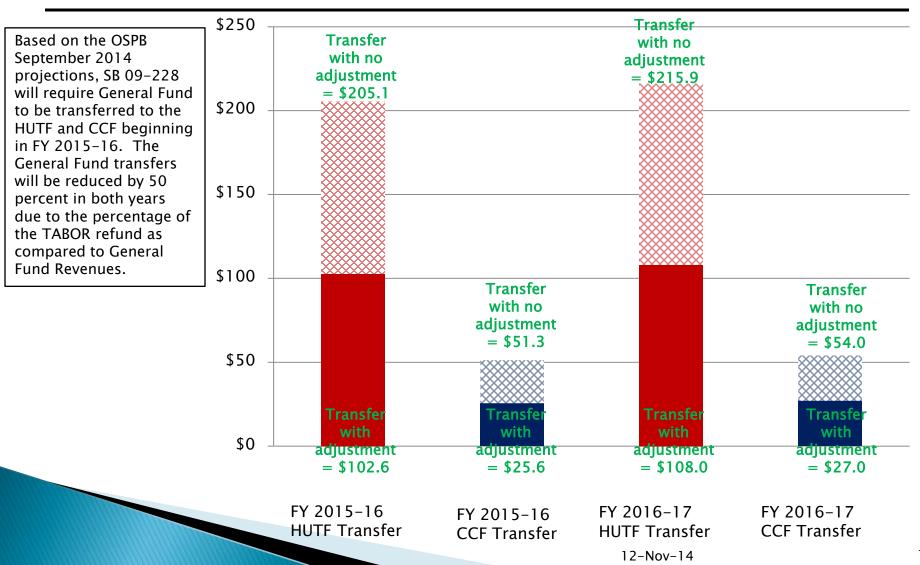
Based on the LCS September 2014 projections, the TABOR refund would equal:

- 1.2% of Total General Fund Revenues for FY 2015-16
- 3.6% of Total General Fund Revenues for FY 2016-17

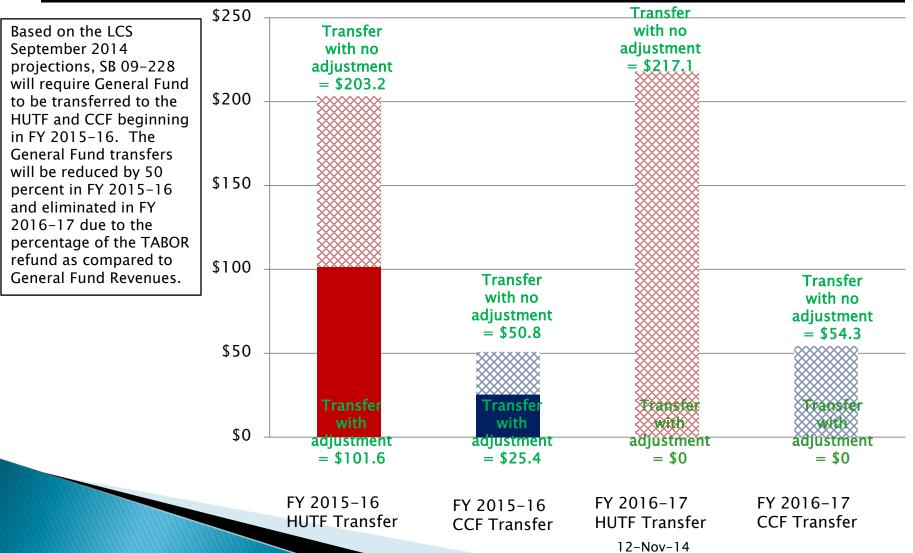


OSPB =LCS —OSPB % —LCS %

Annual General Fund Impacts of SB 09-228 Based on OSPB September 2014 Revenue Forecast (\$ in Millions)

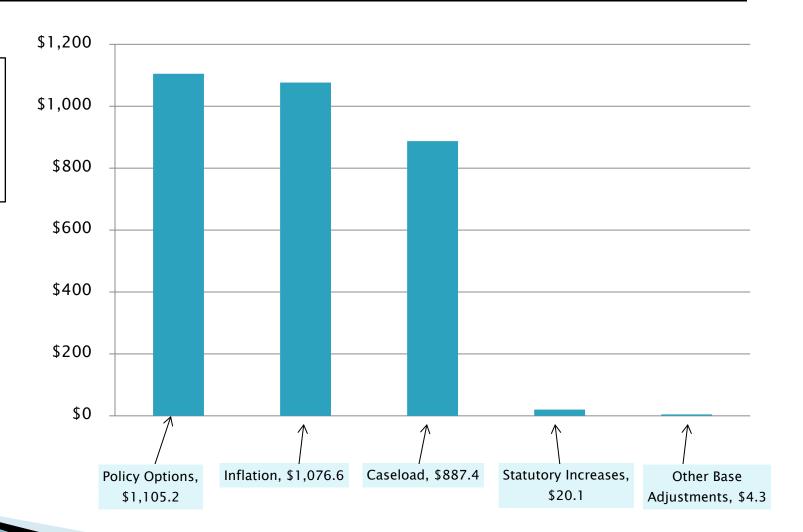


Annual General Fund Impacts of SB 09-228 Based on LCS September 2014 Revenue Forecast (\$ in Millions)



Four Year Projections of General Fund Costs by Category (\$ in Millions)

Staff Estimates that General Fund costs could increase by a total of \$3.1 billion over the next four years.



JBC Four Year Projection of General Fund Costs by Fiscal Year (\$ in Millions)

